MONTHLY REPORT

Fire Chief Derrick J. V. Sawyer, EFO





CORE VALUES

- DEDICATION
- HONOR
- INTEGRITY
- PROFESSIONALISM

Vision Statement

To be progressive and dynamic leaders in the all-hazards emergency services industry.

Mission Statement

Our mission is to provide efficient and professional fire and life safety services to every stakeholder in our community through all hazard's risk reduction, emergency response, training, teamwork, and continuous improvement.



TABLE OF ORGANIZATION



Civilian Office Staff

Uniformed Fire Personnel

Secretary Dena Gardner

Operations DC Johnson

Planning DC Norris Logistics DC Yashin Finance DC Morrissey Fire Marshall Vacant

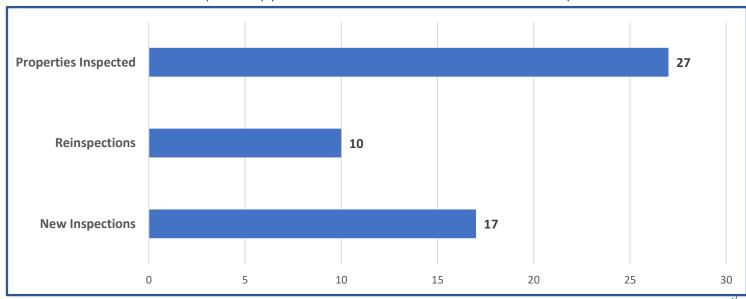
Training Coordinator Emily Vlassopoulos

James Shultz

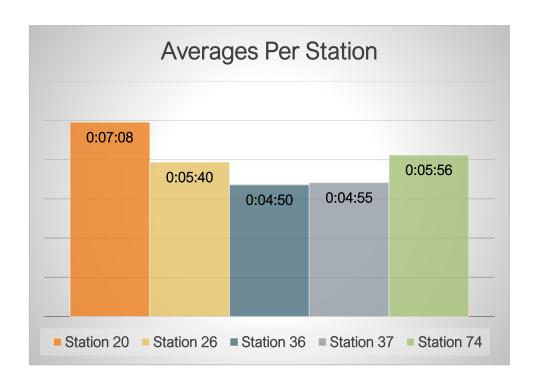
Title	Current	Short	Total
Fire Chief	1	0	1
Deputy Chief	4	0	4
Fire Marshal	0	1	1
Fire Captain	12	0	12
Firefighter	40	2	42
Total	57	3	60

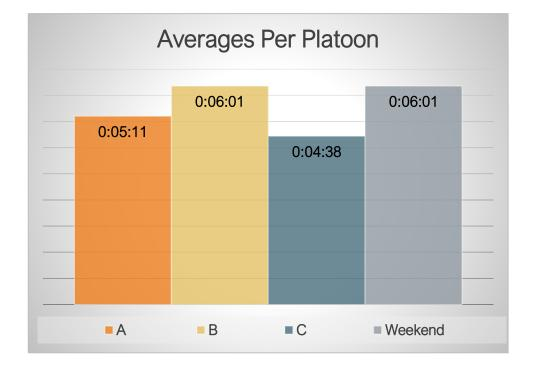
COMMERCIAL BUILDING INSPECTION PROGRAM UPDATE

- 27 Properties Inspected (27 Total Buildings Inspected)
 - 17 New Inspections
 - 10 Re-Inspections Completed
 - 13 Re-Inspections Scheduled for February
- Migh Hazard Inspection
 - None for January
- Knox Boxes
 - 1 Knox Box Request Approved and Installed at 5039 Township Line Road



JANUARY 2022 AVERAGE RESPONSE TIME





JANUARY 2022 NOTABLE INCIDENTS

221 Sansom Street

Building Fire

05:16 Hours

1/8/22

151 S. Bishop Avenue

Apartment Fire

20:21 Hours

1/9/22

600 Burmont Road

Helicopter Crash

12:57 Hours

1/11/22

23 N. State Road

Building Fire

13:33 Hours

1/26/22

1/8/22

116 Kent Road

Building Fire

15:30 Hours

1/10/22

7201 Bradford Road

Apartment Fire

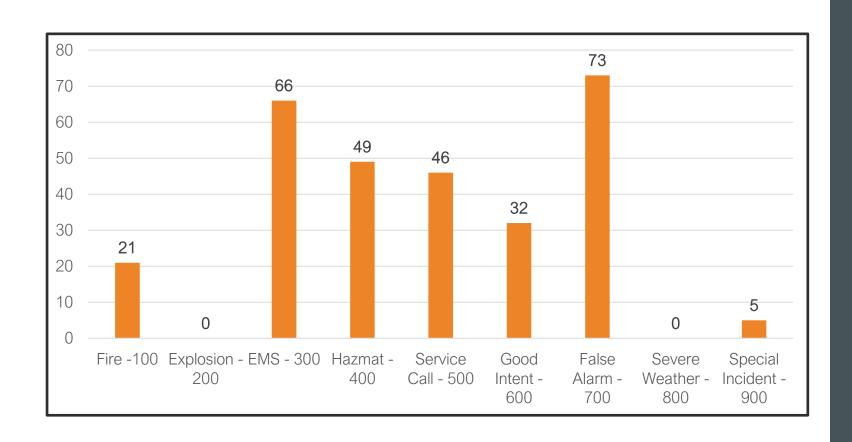
09:32 Hours

1/16/22

821 Garrett Road

Building Fire

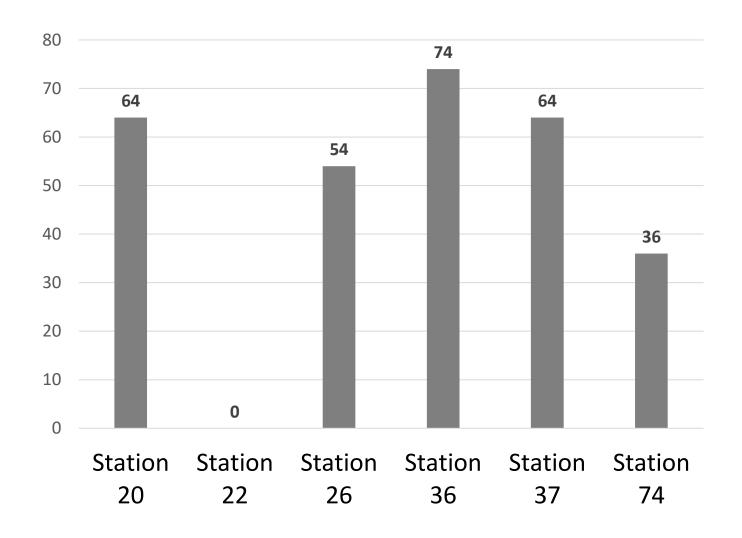
16:43 Hours



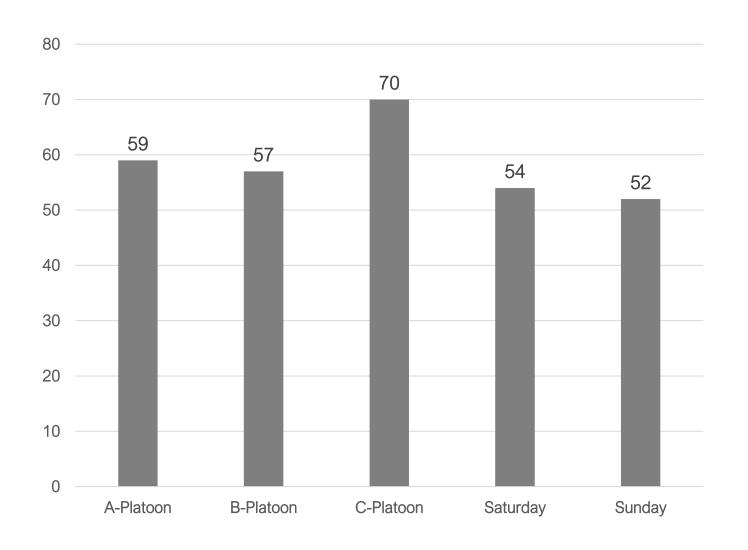
INCIDENTS BY TYPE

INCIDENTS BY TYPE / YEAR-TO-DATE - 2022

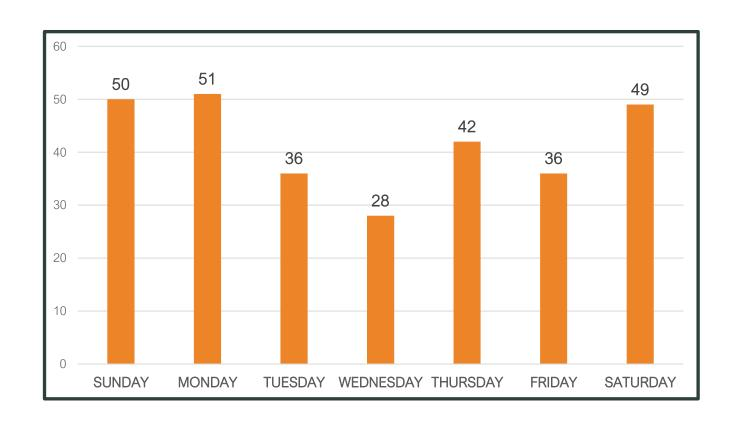
INCIDENTS BY TYPE (YEAR-TO-DATE 2022)										
	Fire-100	Explosion-200	EMS-300	HAZMAT-400	Service Call-500	Good Intent-600	False Alarm-700	Severe Weather	Special Incident-900	
January	21	0	66	49	46	32	73	0	5	
February										
March										
April										
May										
June										
July										
August										
September										
October										
November										
December										
Total	21	0	66	49	46	32	73	0	5	
292										



INCIDENT RESPONSES BY STATION

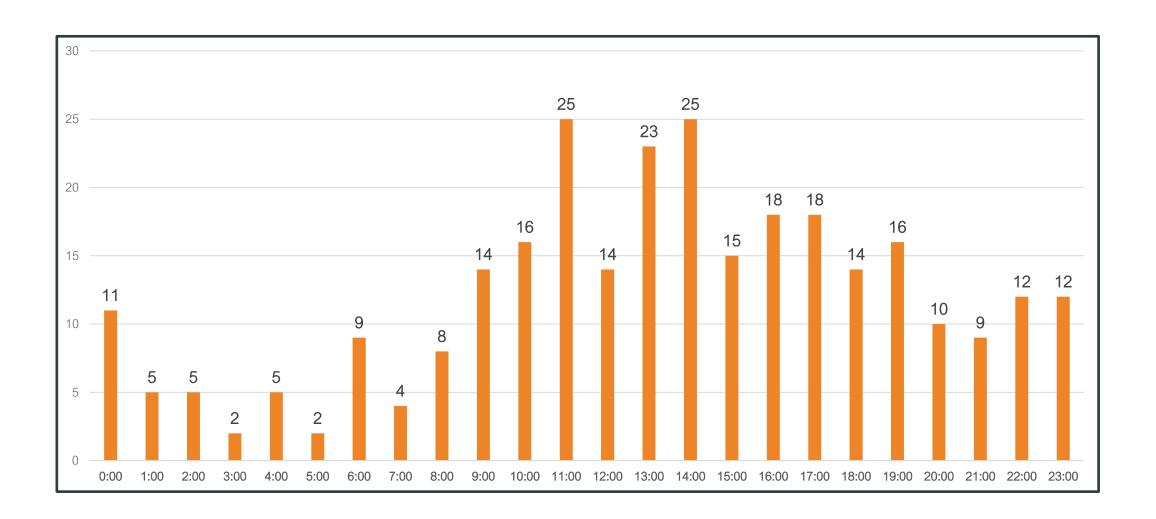


INCIDENTS BY SHIFT



INCIDENTS BY DAY OF THE WEEK

JANUARY 2022 INCIDENTS BY HOUR OF THE DAY



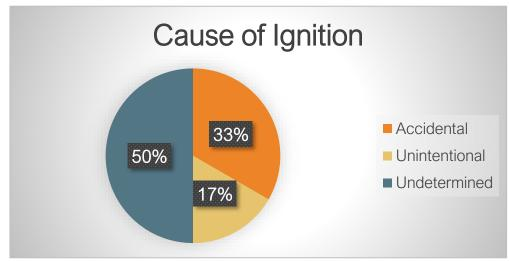
JANUARY 2022 FIRE INVESTIGATIONS

6 Fire Investigations

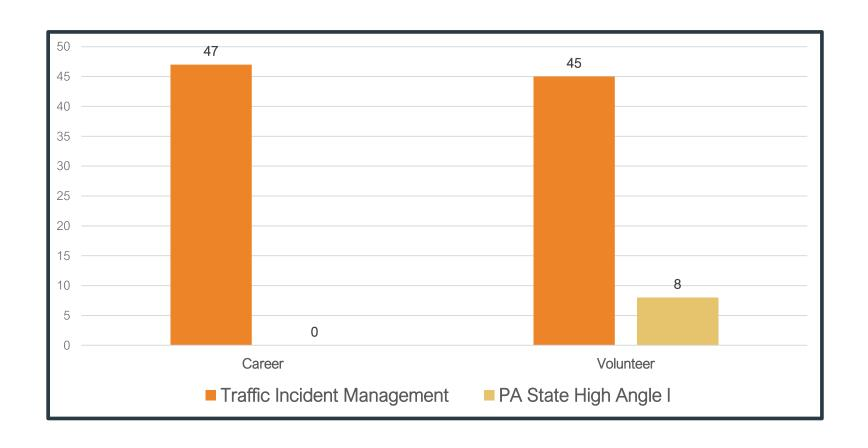


0 Fatalities





JANUARY 2022 TRAINING UPDATE

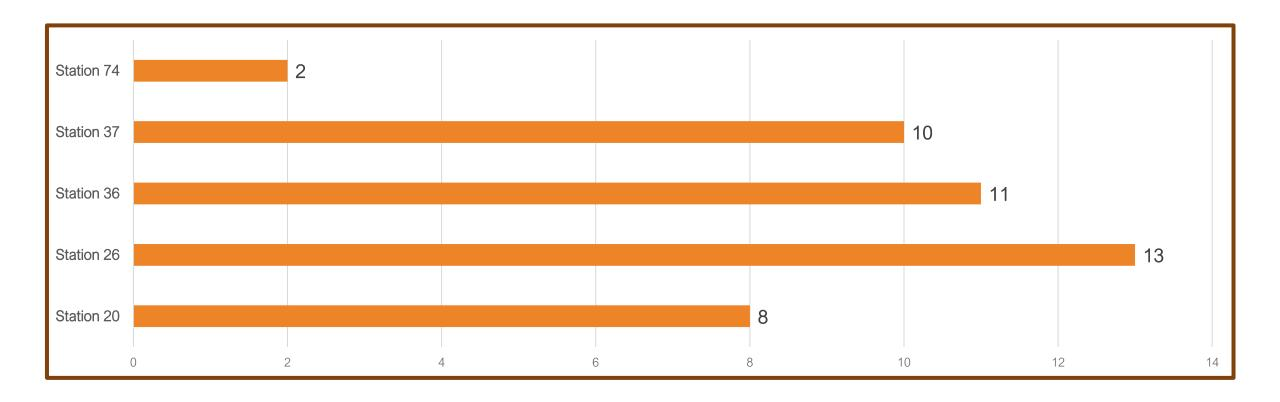


24 48 ■ Homes ■ Alarms

JANUARY 2022 SMOKE ALARM PROGRAM

- TOTAL INSTALLATIONS:
 - OWNER OCCUPIED: 17
 - RENTALS: 7
 - TOTAL ALARMS INSTALLED: 48
 - AVERAGE PER HOME: 2.0





JANUARY 2022 SMOKE ALARMS INSTALLED BY STATION

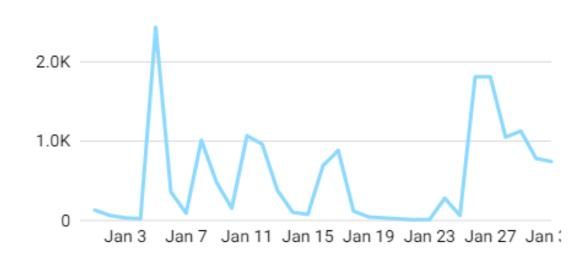
JANUARY 2022 SOCIAL MEDIA METRICS

Reach

3.0K



$$5,745 + 259.7\%$$



Instagram Reach 6

